VG210R 15-50B

Bronze Globe Valves



Product Description

The Venta VG210R 15-50B is a new range of precision bronze globe valves, suitable for a wide range of fluid control applications, including heating, cooling, air handling and domestic hot water heating systems.

The VG210R 15-50B series works reliably under a wide variety of conditions, including fluids with high glycol concentrations and very high temperature bands.

The valve utilises precision plugs for improved rangeability and fine fluid control on small opening degrees. Soft seating also limits seepage of precious energy when valve is closed.

The VG210R 15-50B range of valves is designed to be used in conjunction with the short yoke Forta MG600C (SR) and SmartX MG350C, providing one of the most compact plant room globe valves on the market. This enables the product to be fitted within conventional ceiling voids.

Specifications

Design	Two Way Plug Valve, Stem up closed.
Pressure Class	PN 16
Flow Characteristic	Equal percentage, modified (for finer opening control)
Stroke	11 mm
Rangeability	> 100:1
Leakage	<0.005% (to EN60534-4 Class IV)
ΔPm ^a	400 kPa, water
Media Compatibility	Chilled or hot water, 60% glycol concentration, low pressure conditioned steam.
Media Temperature	-7°+150° C
Maximum Steam Pressure	241 kPa
Connection	Rp to ISO 7-1/BS21

a. Δ Pm: Maximum allowable pressure drop across a fully open valve. (To minimize noise, ensure the flow rate in the piping is less than 3m/sec.)

MG600C SR, MG350C
M400, M800, M1500, MG900 SR,
MV15B and M700

Key Features

- U-bolt bonnet and slotted stem adaptor provides quick and simple mounting with the short yoke Forta actuator.
- RoHS compliant.
- High rangeability provides fine accurate fluid control for more efficient, responsive and comfortable regulation.
- Tight sealing with zero energy leakage on shutoff for improved system efficiency.
- · Compact Space envelope.

Materials	
Body	Bronze; ASTM B584; CDA 83450
•	Oshalloy®
Bonnet / Packing	Brass; UNS C36000 and PTFE/EPDM
Cartridge	chevrons
Stem	AISI 316 SS
Plug	Brass; UNS C36000
Plug Seal	EPDM, DN 25-50
Seat Seal	PTFE, DN 15-20
Integral Seat	Bronze; ASTM B584; CDA 83450
	Oshalloy®
Slotted Stem Adapter	Oshalloy® RoHS compliant Zinc-plated steel
·	,
Slotted Stem Adapter Net Weight (kg) 15B	,
Net Weight (kg)	RoHS compliant Zinc-plated steel
Net Weight (kg) 15B	RoHS compliant Zinc-plated steel 0.97
Net Weight (kg) 15B 20B	RoHS compliant Zinc-plated steel 0.97 1.30
Net Weight (kg) 15B 20B 25B	RoHS compliant Zinc-plated steel 0.97 1.30 1.67
Net Weight (kg) 15B 20B 25B 32B	RoHS compliant Zinc-plated steel 0.97 1.30 1.67 2.01

NOTES

- The installer/product specifier must verify media compatibility of the valves construction materials with the water treatment/heat transfer solution supplier.
- A strainer should be fitted upstream of the valve to increase valve reliability and protection of gland and seat seals.
- Adherence to water treatment guidelines as detailed in VDI 2035 must be followed. Valves should be installed in

North America (USA): +1 888 444 1311 Europe, Middle East & Africa (Sweden): +46 10 478 2000 Asia Pacific (Singapore): +65 6484 7877 product.support@schneider-electric.com www.schneider-electric.com



Specification Sheet schneider-electric.com | 2

Product Selection / Close-Off Pressure Ratings

ΔPc Close-off performance with direct fit MG600C (-SR) and MG350C Actuator

				ΔPc Close Off (kPa) to Leakage Class ^a				
Size (DN) Kvs	Kvs	Connection (Rp)	Part Number	Type Designation	MG6000	C (-SR)	MG350C	
				, po Deeignamen	Class IV-S1 ≤0.005%	IV1 ≤0.01%	Class IV-S1 ≤0.005%	Class IV ^a ≤0.01%
15	0.4	1/2	VG210R-15B02	VG210R-15B 0.4T SU00			1000	1500
15	0.63	1/2	VG210R-15B03	VG210R-15B 0.63T SU00				
15	1.0	1/2	VG210R-15B04	VG210R-15B 1T SU00				
15	1.6	1/2	VG210R-15B05	VG210R-15B 1.6T SU00	1600	1600		
15	2.5	1/2	VG210R-15B07	VG210R-15B 2.5T SU00				
15	4.0	1/2	VG210R-15B08	VG210R-15B 4T SU00				
20	6.3	3/4	VG210R-20B	VG210R-20B 6.3T SU00			800	930
25	10	1	VG210R-25B	VG210R-25B 10E SU00	1100	1200	380	460
32	17	1-1/4	VG210R-32B	VG210R-32B 17E SU00	600	700	250	290
40	24	1-1/2	VG210R-40B	VG210R-40B 24E SU00	350	450	100	170
50	35	2	VG210R-50B	VG210R-50B 35E SU00	90	240	55	69

^{a.} Leakage class to as a percentage of a valves to Kvs, EN60534-4. Rangeability: 100:1

ΔPc Close-off performance (kPa) with other Forta actuators (Long Stem adaptor required)

Actuator ² : Long stem adaptor: Leakage class ¹ :		M400 AV-823		M800 AV-823		M1500 AV-823		MG900 SR AV-823	
		Part Number	DN	≤0.005%	≤0.01%	≤0.005%	≤0.01%	≤0.005%	≤0.01%
VG210R-15B	15	1600	1600	1600	4000				
VG210R-20B	20				1600 1600 1600 1600 1550	1600	1600	1600	1600
VG210R-25B	25	650	760	1550					
VG210R-32B	32	350	440	950	1000			1000	1120
VG210R-40B	40	180	280	550	660	1170	1280	640	750
VG210R-50B	50	30	140	230	350	530	700	230	400

¹Leakage Class to EN60534-4 as a percentage of the valves Kvs. ²M700, MV15B and M3000 will not connect to the VG210R Venta valve.

Leakage Notes

The VG210R valves will provide tight shut from factory delivery, meeting EN60534-4 Class IV and Class IV-S1 depending on system pressure drops. Application usage and system water quality can degrade O-ring performance against seat leakage over time.

Recommended Actuators

The VG210R valves mount directly to the MG600C (-SR) short yoke Forta Actuators and SmartX MG350C (non-spring return) actuators.



MG600C Non Spring Return



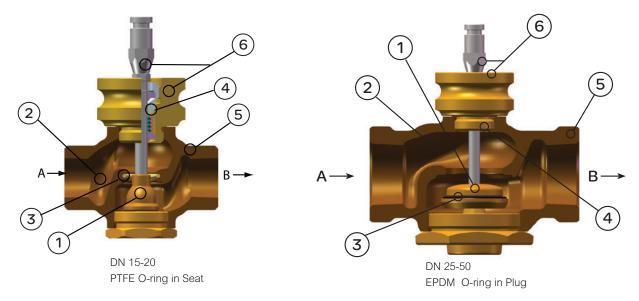
MG600C SR Spring Return



MG350C (Non-Spring Return)

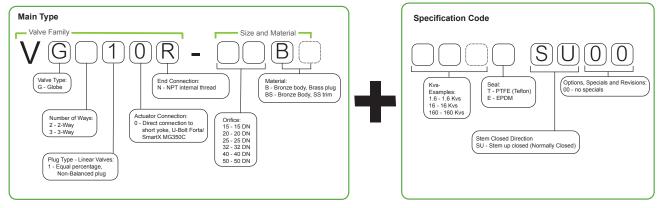
Specification Sheet schneider-electric.com | 3

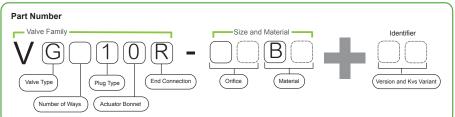
Key Features



#	Part	Description
1	Precision Plug	Designed for high rangeability and accurate flow control.
2	Internal Cavity	Optimised fluid dynamics to ensure low pressure drop and high flow capacity.
3	Seal	Soft EPDM or PTFE seal provides a tight close-off for optimised energy conservation.
4	Packing	Triple-temp packing for use in cold water, hot water, and steam applications.
5	Body	Made from RoHS compliant materials.
6	Bonnet and Slotted Stem Adapter	Quick and simple mounting with the Forta MG600C, MG600C SR Actuators and SmartX MG350C.

Type Designation





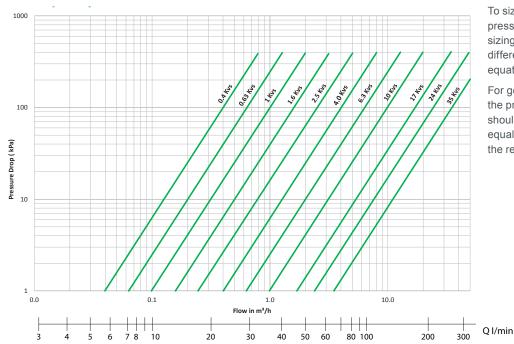
This is representative of the new Venta product series.

Specification Sheet schneider-electric.com | 4

Valve Sizing

Capacity Chart, Kvs

Note: Capacity chart based on water with a Specific Gravity of 1.0



To size the ideal Kv, calculate pressure drops or refine selection sizing based on a glycol of density different to water, the following equations can be used.

For good fluid control and authority, the pressure drop through the valve should be as near as practicable equal to the pressure drop through the rest of the circuit which it controls.

 $Kv = Q \times V(\rho/\Delta P)$

Kv = Valve Capacity (m³/h)

Q = Volume flow (m³/h) $Q = Kv \times V(\Delta P/\rho)$

 ΔP = Pressure drop across valve (bar)

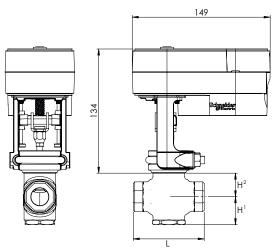
 ρ = Specific Gravity of fluid (kg/m³)

 $\Delta P = \rho x (Q/Kv)^2$

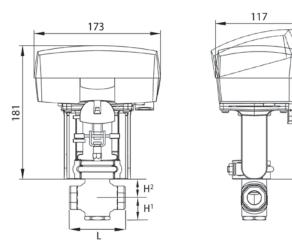
1 Bar = 100 kPa = 14.5 psi
$1m^3/h = 0.278 \text{ l/s} = 0.167 \text{ l/min} = 4.403 \text{ gpm (US)}$

Dimensions (mm)

	•	,		
Size	L	H¹	H ²	
DN15	78	30	29	
DN20	92	30	29	
DN25	118	44	30	
DN32	118	44	37	
DN40	137	46	40	
DN50	156	57	57	



Valve assembled onto SmartX MG350C actuator



Valve assembled onto MG600C actuator